

Precision Shooting Accessories

INSTRUCTIONS for the .920 Barrel Dovetail Adaptor



Tech-SIGHTS, LLC Hartsville, SC 29550

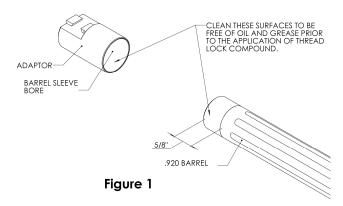
Phone: 843-332-8222 Email: sales@Tech-SIGHTS.com www.Tech-SIGHTS.com





Assembly Instructions for .920 Barrel Dovetail Adaptor

 Clean surfaces of the Barrel Sleeve Bore of the Adaptor and the end of the .920 Barrel as shown in Figure 1.



2. Apply a thread lock compound (Medium strength – available at most hardware or automotive parts stores) to the surfaces indicated in Figure 2.

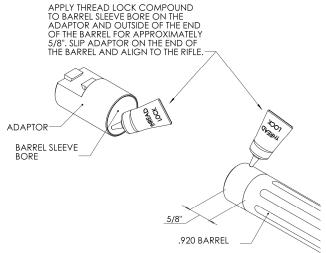
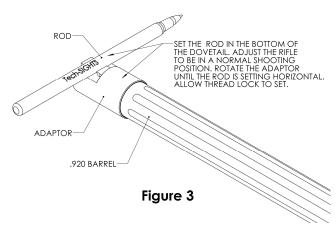
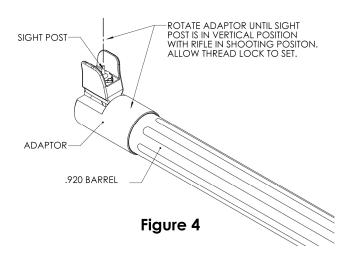


Figure 2

3. Slip the Adaptor over the end of the Barrel and align the Adaptor to the rifle using a rod, ink pen or other object as shown in Figure 3 or an alternate method shown in Figure 4.





- 4. Wipe excess thread lock compound off of the assembly, being careful not to move the Adaptor out of alignment and allow the lock compound to set up per the instruction provided with the compound.
- Congratulations, your Barrel adaptor is installed and ready to accept the Tech-SIGHTS TSR100 or TSR200 sights. See the instructions provided with the sights for assembly.